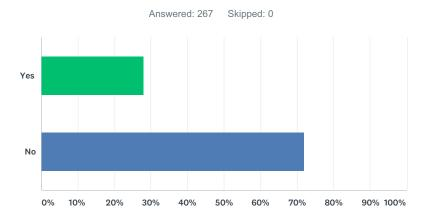
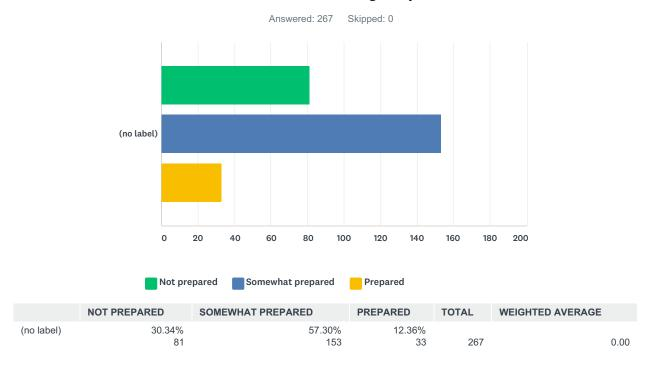
Q1 Will you be attending the forum on October 17?

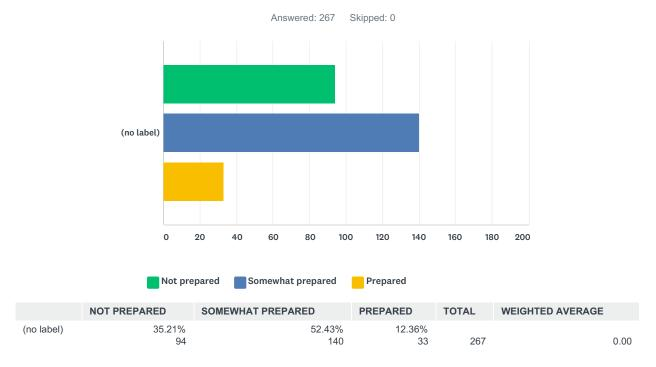


ANSWER CHOICES	RESPONSES	
Yes	28.09%	75
No	71.91%	192
TOTAL		267

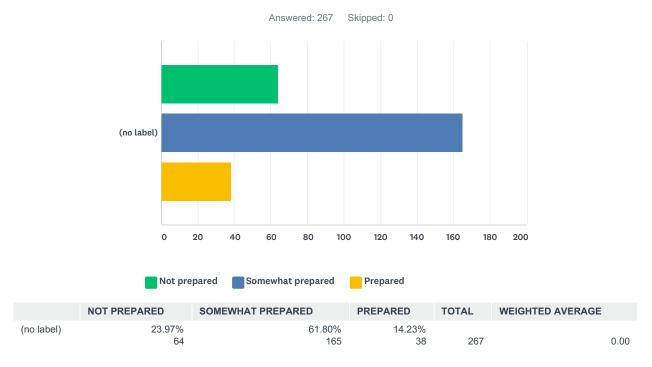
Q2 How prepared do you feel you are (as a school district family member) for a school emergency?



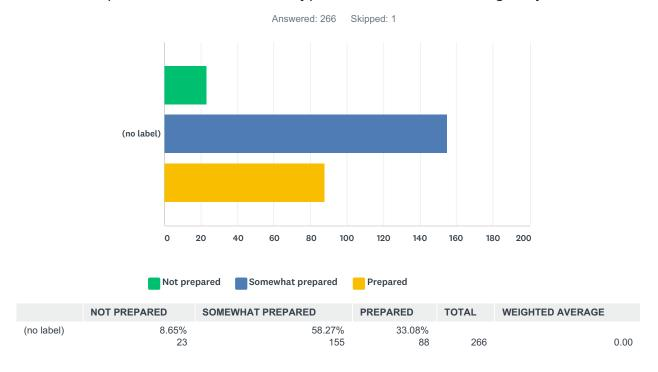
Q3 How prepared do you feel your student is for a school emergency? (Please ask if possible)



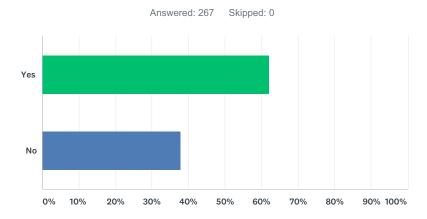
Q4 How prepared do you feel Sequim School District is for a school emergency?



Q5 How prepared do you feel Sequim emergency response agencies (Police, Fire, Sheriff, City) are for a school emergency?

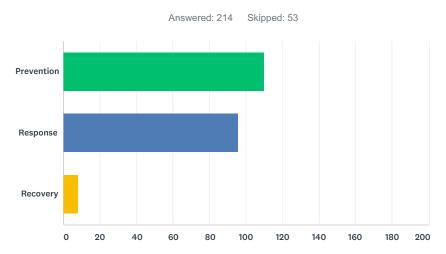


Q6 Does your household have an emergency plan?



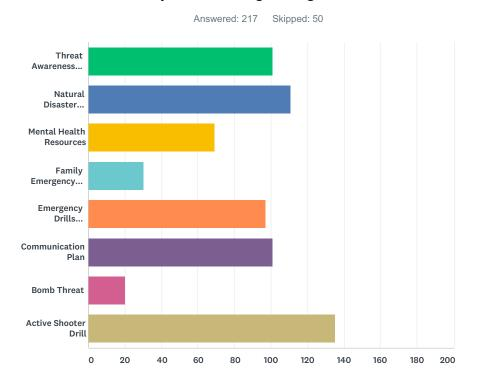
ANSWER CHOICES	RESPONSES	
Yes	62.17%	166
No	37.83%	101
TOTAL		267

Q7 Which mission area are you most interested in hearing about at the School Safety Forum?



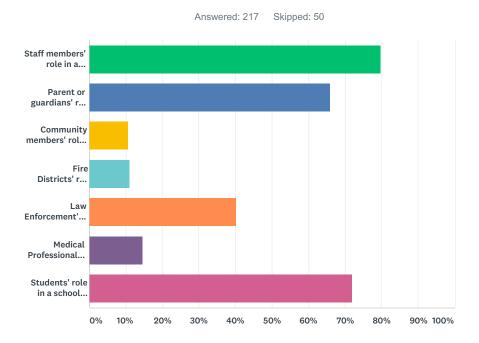
ANSWER CHOICES	RESPONSES	
Prevention	51.40%	110
Response	44.86%	96
Recovery	3.74%	8
TOTAL		214

Q8 Select the 3 topics you are most interested in hearing about at the School Safety Forum, regarding PREVENTION?



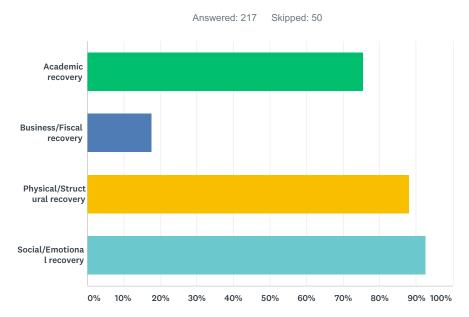
ANSWER CHOICES	RESPONSES	3
Threat Awareness Training	46.54%	101
Natural Disaster Preparedness (Earthquake, Flood, Tsunami, Windstorms)	51.15%	111
Mental Health Resources	31.80%	69
Family Emergency Planning	13.82%	30
Emergency Drills (Earthquake, Lock Down, Shelter in Place, Evacuation)	44.70%	97
Communication Plan	46.54%	101
Bomb Threat	9.22%	20
Active Shooter Drill	62.21%	135
Total Respondents: 217		

Q9 Select the 3 topics you are most interested in hearing about at the School Safety Forum, regarding RESPONSE?



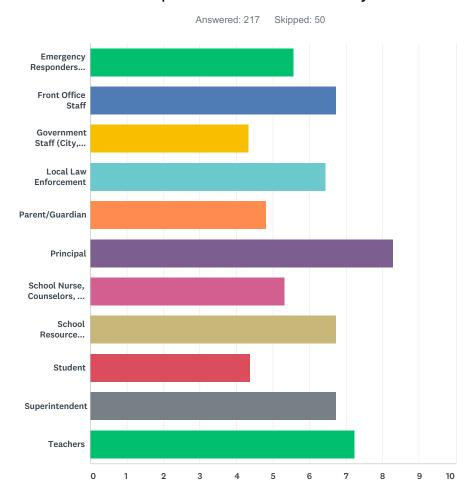
ANSWER CHOICES	RESPONSES	
Staff members' role in a school emergency	79.72%	173
Parent or guardians' role in a school emergency	65.90%	143
Community members' role in a school emergency	10.60%	23
Fire Districts' role in a school emergency	11.06%	24
Law Enforcement's role in a school emergency	40.09%	87
Medical Professionals' role in a school emergency	14.75%	32
Students' role in a school emergency	71.89%	156
Total Respondents: 217		

Q10 Select the 3 topics you are most interested in hearing about at the School Safety Forum, regarding RECOVERY?



ANSWER CHOICES	RESPONSES	
Academic recovery	75.58%	164
Business/Fiscal recovery	17.51%	38
Physical/Structural recovery	88.02%	191
Social/Emotional recovery	92.63%	201
Total Respondents: 217		

Q11 Rank the following in order of who you perceive to be the most responsible for school safety.



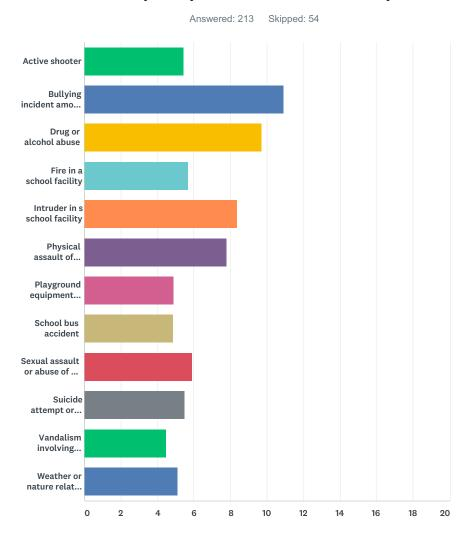
	1	2	3	4	5	6	7	8	9	10	11	TOTAL	S
Emergency Responders (Fire, EMT, Medical)	9.13% 19	4.33% 9	5.29% 11	11.54% 24	10.10% 21	7.21% 15	8.17% 17	13.94% 29	9.62% 20	12.02% 25	8.65% 18	208	
Front Office Staff	8.04% 16	7.54% 15	11.56% 23	9.55% 19	12.06% 24	23.62% 47	12.56% 25	4.02% 8	5.53% 11	3.02% 6	2.51% 5	199	
Government Staff (City, State, Federal)	9.36% 19	4.43% 9	6.40% 13	3.45% 7	3.45% 7	5.42% 11	6.90% 14	6.40% 13	8.87% 18	11.33% 23	33.99% 69	203	
Local Law Enforcement	3.40% 7	12.14% 25	10.68% 22	17.48% 36	8.25% 17	6.31% 13	12.14% 25	9.22% 19	15.05% 31	5.34% 11	0.00%	206	
Parent/Guardian	5.34% 11	2.91% 6	5.34% 11	7.28% 15	8.74% 18	7.28% 15	9.71% 20	12.14% 25	11.65% 24	20.87% 43	8.74% 18	206	
Principal	11.11% 23	34.78% 72	11.59% 24	11.59% 24	8.21% 17	7.73% 16	5.31% 11	4.35% 9	3.38% 7	1.45% 3	0.48% 1	207	
School Nurse, Counselors, and other Specialists	0.98%	2.93% 6	2.93% 6	8.29% 17	15.61% 32	14.15% 29	16.59% 34	17.07% 35	12.68% 26	7.32% 15	1.46%	205	
School Resource Officer	4.39% 9	8.78% 18	19.51% 40	14.63% 30	11.22% 23	9.27% 19	7.32% 15	10.73% 22	5.85% 12	5.37% 11	2.93% 6	205	
Student	3.98% 8	6.97% 14	3.48% 7	5.47% 11	4.98% 10	6.47% 13	8.46% 17	9.45% 19	15.42% 31	12.94% 26	22.39% 45	201	

School Safety Forum Wednesday October 17 from 5-7pm in the High School Auditorium

SurveyMonkey

Superintendent	30.58% 63	6.80% 14	4.85% 10	3.40% 7	7.28% 15	6.80% 14	5.34% 11	6.31% 13	5.34% 11	14.56% 30	8.74% 18	206
Teachers	16.75%	10.05%	20.10%	7.66%	10.53%	5.26%	7.18%	6.22%	5.74%	2.87%	7.66%	
	35	21	42	16	22	11	15	13	12	6	16	209

Q12 Rank the following threat types in order of which you believe to mostly likely occur in our community.

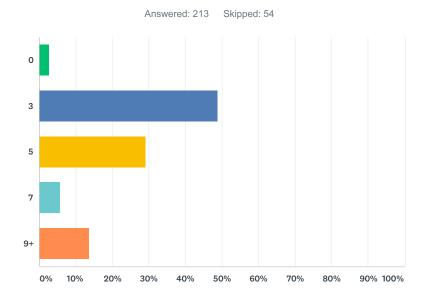


	1	2	3	4	5	6	7	8	9	10	11	12	TOTAL
Active shooter	7.58% 15	7.58% 15	5.56% 11	5.56% 11	6.57% 13	5.05% 10	5.05% 10	10.61% 21	7.58% 15	6.06% 12	11.11% 22	21.72% 43	198
Bullying incident among students	55.88% 114	20.59% 42	10.29% 21	2.45% 5	3.92% 8	3.43% 7	0.98% 2	0.98% 2	0.49% 1	0.00%	0.98% 2	0.00%	204
Drug or alcohol abuse	21.57% 44	30.88% 63	14.22% 29	10.29% 21	5.39% 11	4.90% 10	7.35% 15	0.00%	1.96% 4	0.98%	0.98%	1.47%	204
Fire in a school facility	1.55% 3	1.04%	5.18% 10	10.88% 21	11.92% 23	8.29% 16	9.84% 19	14.51% 28	12.44% 24	11.40% 22	7.25% 14	5.70% 11	193
Intruder in s school facility	9.95% 20	16.42% 33	14.43% 29	10.95% 22	13.43% 27	10.95% 22	7.96% 16	6.47% 13	4.48% 9	1.99% 4	2.49% 5	0.50% 1	201
Physical assault of abuse of a student	0.00%	9.60% 19	19.70% 39	15.15% 30	14.65% 29	15.15% 30	8.08% 16	6.57% 13	4.55% 9	4.04% 8	2.53% 5	0.00%	198

School Safety Forum Wednesday October 17 from 5-7pm in the High School Auditorium

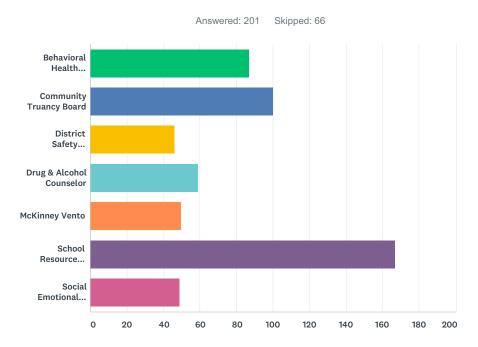
Playground equipment failure accident	0.52% 1	2.06%	5.67% 11	6.70% 13	6.70% 13	5.15% 10	12.37% 24	9.28% 18	14.43% 28	14.43% 28	10.31% 20	12.37% 24	194
School bus accident	0.52% 1	1.57% 3	6.28% 12	2.09% 4	5.76% 11	10.47% 20	9.95% 19	12.57% 24	13.09% 25	17.28% 33	15.18% 29	5.24% 10	191
Sexual assault or abuse of a student	0.51% 1	1.01% 2	6.57% 13	13.13% 26	9.09% 18	11.11% 22	11.11% 22	12.12% 24	16.67% 33	11.11% 22	4.04% 8	3.54% 7	198
Suicide attempt or death by suicide of a student	0.51% 1	3.03%	5.56% 11	9.60% 19	11.62% 23	10.61% 21	9.09% 18	7.07% 14	7.58% 15	13.64% 27	16.16% 32	5.56% 11	198
Vandalism involving aggression toward race or a minority group	0.00%	2.03%	4.06% 8	7.61% 15	4.06% 8	7.61% 15	8.63% 17	12.18% 24	8.12% 16	9.64% 19	20.81% 41	15.23% 30	197
Weather or nature related emergency	3.50% 7	5.00% 10	6.50% 13	6.50% 13	7.50% 15	6.50% 13	8.00% 16	8.50% 17	7.50% 15	9.50% 19	6.00% 12	25.00% 50	200

Q13 How many emergency drills do you believe each Sequim School District building practices in a school year?



ANSWER CHOICES	RESPONSES	
0	2.82%	6
3	48.83%	104
5	29.11%	62
7	5.63%	12
9+	13.62%	29
TOTAL		213

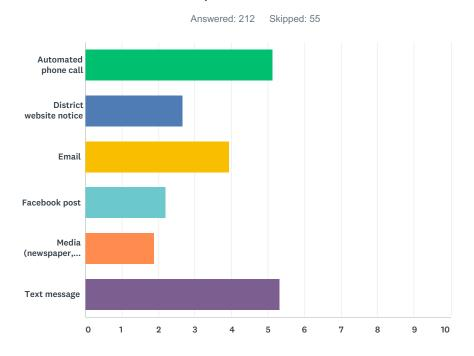
Q14 Select any of the following Sequim School District resources you have heard of.



ANSWER CHOICES	RESPONSES	
Behavioral Health Counselor	43.28%	87
Community Truancy Board	49.75%	100
District Safety Committee	22.89%	46
Drug & Alcohol Counselor	29.35%	59
McKinney Vento	24.88%	50
School Resource Officer	83.08%	167
Social Emotional Learning Counselor	24.38%	49
Total Respondents: 201		

SurveyMonkey

Q15 Rank the following methods of communication in order of preference.



	1	2	3	4	5	6	TOTAL	SCORE
Automated phone call	36.41%	47.09%	11.17%	2.43%	2.91%	0.00%		
	75	97	23	5	6	0	206	5.12
District website notice	0.00%	4.39%	15.61%	38.54%	23.90%	17.56%		
	0	9	32	79	49	36	205	2.65
Email	4.88%	17.56%	53.17%	15.61%	8.29%	0.49%		
	10	36	109	32	17	1	205	3.94
Facebook post	1.49%	0.99%	9.41%	28.71%	23.27%	36.14%		
	3	2	19	58	47	73	202	2.20
Media (newspaper, radio, television)	1.49%	0.50%	4.98%	12.44%	38.31%	42.29%		
	3	1	10	25	77	85	201	1.88
Text message	57.42%	30.62%	5.26%	1.91%	1.91%	2.87%		
	120	64	11	4	4	6	209	5.31

Q16 Is there anything you would like us to know?

Answered: 76 Skipped: 191